

- > Interchangeable operating heads reduces inventory costs
- > Conforms to Category 3 of the Machine Directive EN 954-1
- > Highly expandable with the use of the RMQ-Titan adapter
- Operating heads can be attached in four directions, allowing for many mounting options



StartSelect Body

Plastic Base Unit with Rounded Plunger

Plastic Base Offic With Rounded Plunger								
Standard Auxiliary Contacts				Terminal	Enclosure	Enclosure		
NO	NC⊖	Schematic	Travel Diagram	Type	Material	Color	Catalog Number	Price
Base U	nit with	Standard Contacts						
0	2	L11L21 •	0 3.0 6.1 11-12 NC 21-22 3.0 NC	Screw Terminals	Insulated Plastic	Yellow	LS-S02	60
						Black	LS-S02-SW	60
1	1	0\frac{13 L_21}{14 \frac{1}{22}}	0 4.3 6.1 13-14 NO 21-22 NC Zw = 4.5 mm	Screw Terminals	Insulated Plastic 2	Yellow	LS-S11	60
						Black	LS-S11-SW	60
1E	1L	o-\\\\\\\\\\\\\\\\\\\\\\\\\\\\\\\\\\\\	0 3.0 6.1 15-16 NC 27-28 2.1 NO 2.1 Zw = 4.5 mm	Screw Terminals	Insulated Plastic	Yellow	LS-S11D	65
						Black	LS-S11D-SW	65
			0 4.0 6.1 15-16 NC 27-28 NO 2.1 Zw = 5.5 mm	Screw Terminals	Insulated Plastic	Yellow	LS-S11DA	65
2	0	O-\\\\\\\\\\\\\\\\\\\\\\\\\\\\\\\\\\\\	0 4.3 6.1 13-14 NO 23-24 NO	Screw Terminals	Insulated Plastic	Yellow	LS-S20	60
						Black	LS-S20-SW	60
			0 2.1 6.1 13-14 NO 23-24 NO 2.1 NO 2.1 Zw = 4.5 mm	Screw Terminals	Insulated Plastic	Yellow	LS-S20A	60
Base U	nit with	Snap-Action Contacts						
1	1	0	0 3.0 6.1 21-22 13-14 NC NO 21-22 NC NC NO 13-14 NC NO 2w = 4.5 mm	Screw Terminals	Insulated Plastic 2	Yellow	LS-S11S	60
						Black	LS-S11S-SW	60

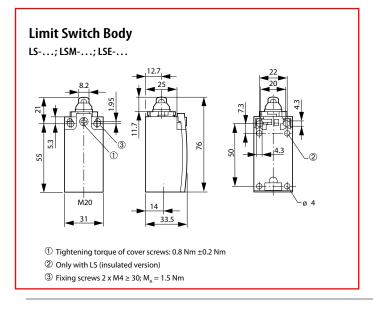
Ordering Instructions



- 1 Locate the desired limit switch base unit.
- 2 Select operating head on next page (if desired).
- $\Theta = Positively driven contact$
 - E = Early Make
 - L = Late Break
- 2 EN 50047 Form B

23

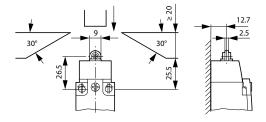




Dimensions are in millimeters.
Not intended for manufacturing purposes.

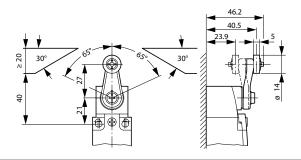
Operating Heads

LS-XP; LSM-XP



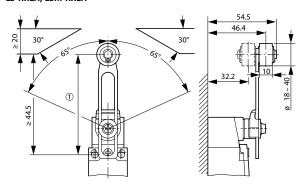
Operating Heads

LS-XRL; LSM-XRL



Operating Heads

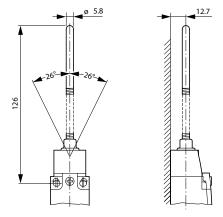
LS-XRLA; LSM-XRLA



1 Setting range of 54.5 to 97

Operating Heads

LS-XS; LSM-XS



LIMIT-CAT-NA-0909 moellerNA.com